Assessment of the Mechanism for Remdesivir-Associated Clinical ALT **Elevations Using DILIsym Quantitative Systems Toxicology Modeling**

¹DILIsym Services, Inc., a Simulations Plus Company, Research Triangle Park, NC; ²Gilead Sciences, Foster City, CA

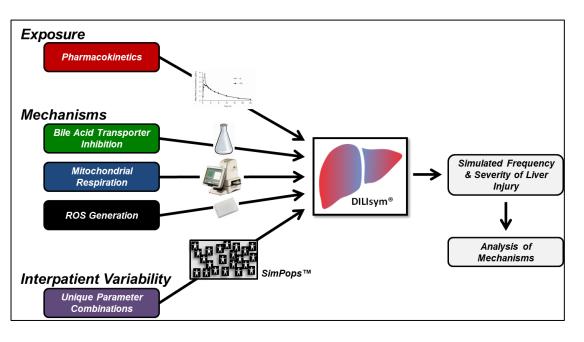
Introduction

- Remdesivir, a monophosphoramidate prodrug of a nucleoside analog, has been granted Emergency Use Authorization in the U.S. for the treatment of hospitalized COVID-19 patients.
- In a Ph1 clinical study in healthy volunteers treated with the 150 mg daily dose of remdesivir for 7 or 14 days (higher than the current clinical dose) [1], reversible low- grade elevations of serum ALT and AST were observed at 5-25 days after the first dose in 8 out of 16 individuals.

Methods

The underlying potential mechanisms of observed liver signals were investigated leveraging DILlsym[®], a quantitative systems toxicology (QST) modeling platform. DILIsym integrates:

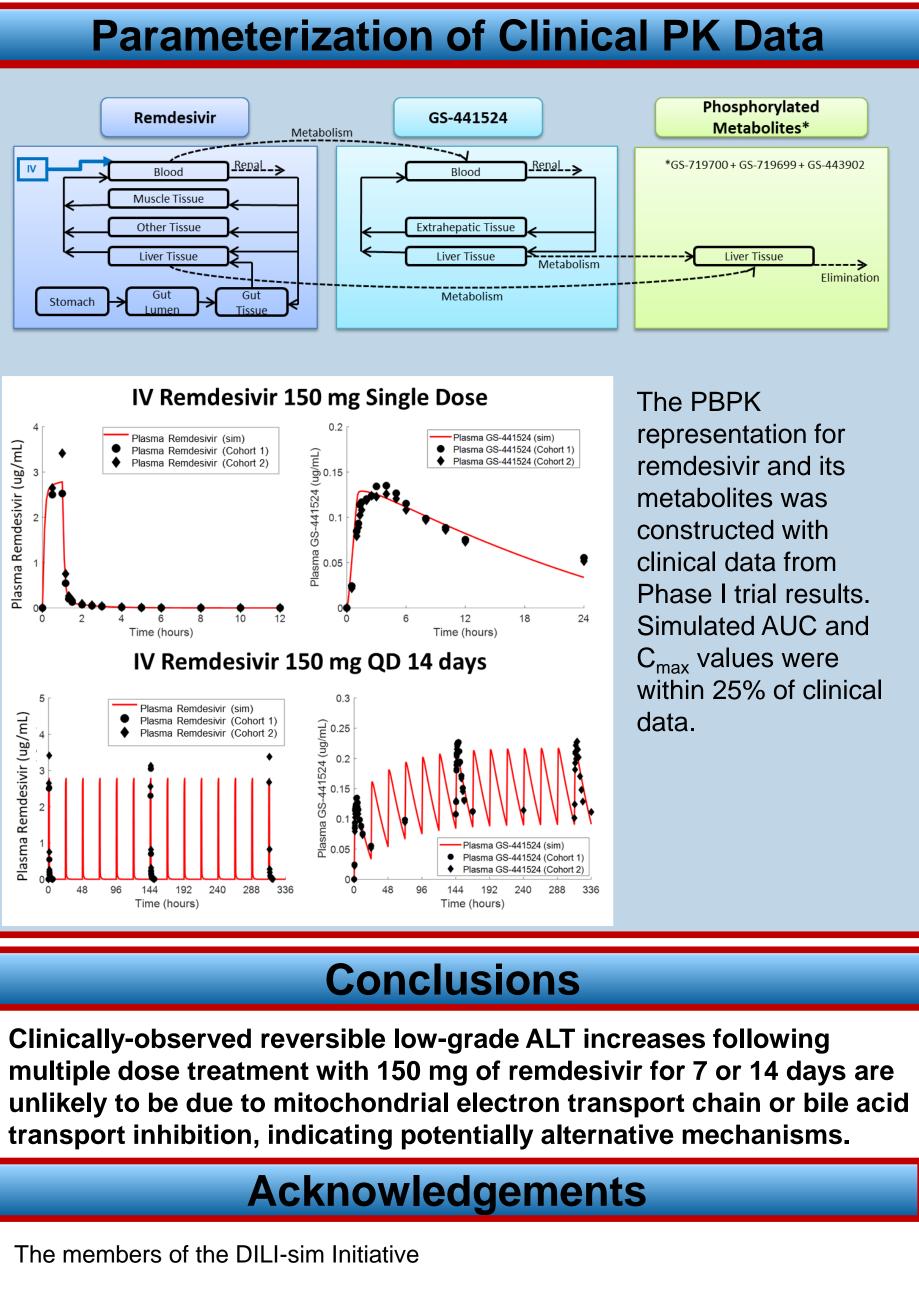
- Clinical drug exposure predicted by a physiologically-based pharmacokinetic (PBPK) model
- *In vitro* data to assess the potential for remdesivir to induce oxidative stress, mitochondrial dysfunction, and inhibition of bile acid transporters
- Inter-individual variability in hepatotoxicity pathways (SimPops)

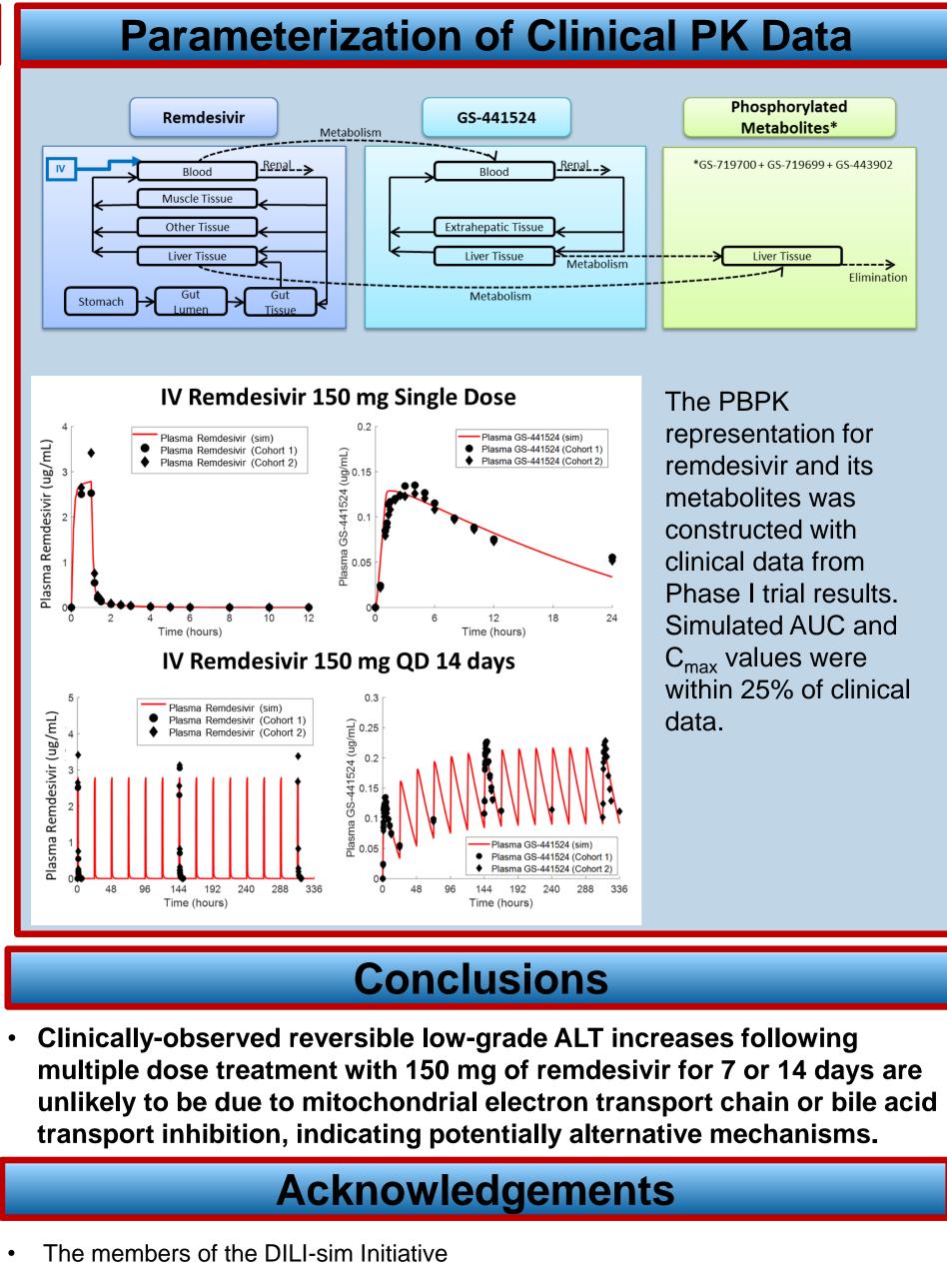


DILIsymServices



SH A SIMULATIONS PLUS COMPANY





Reference: [1] Humeniuk (2020) Clin Transl Sci. 13(5):896-906.

Kyunghee Yang¹, Brett A Howell¹, Joy Y. Feng², Darius Babusis², Tomas Cihlar², Scott Q Siler¹

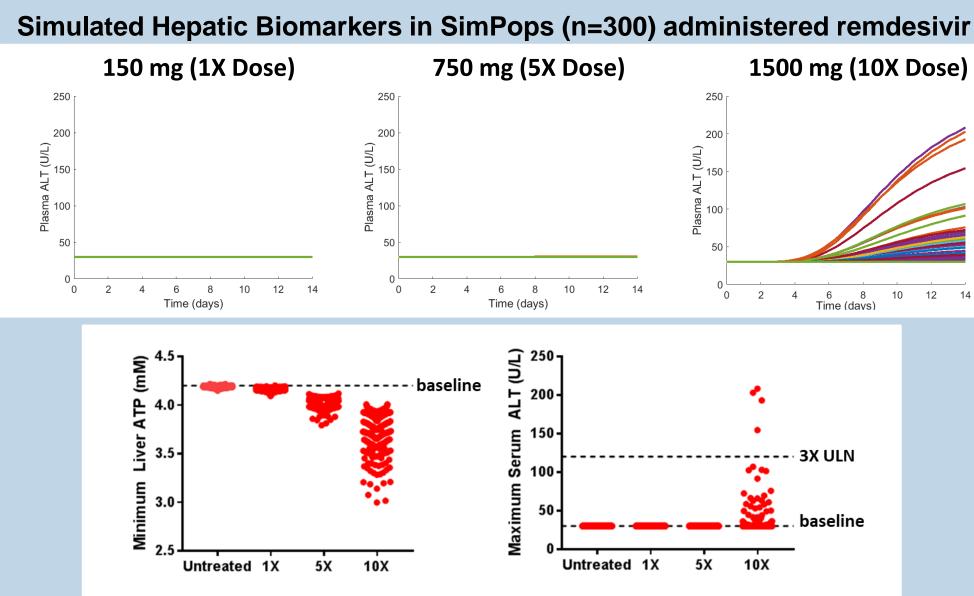
Parameterization of *in vitro* Toxicity Data

Compound	Mechanism	Parameter	Unit	Value*	
Remdesivir	Bile Acid Transport Inhibition	Inhibition constant (IC ₅₀) for BSEP	μΜ	22	C V <i>ii</i> te
		Inhibition constant(IC ₅₀) for basolateral efflux	μΜ	5.1	
		Inhibition constant(IC ₅₀) for NTCP	μΜ	72	
Phosphorylated metabolites [†]	Mitochondrial Dysfunction	Coefficient for ETC Inhibition 1	μΜ	4203	

* Values shown in the table for DILIsym input parameters should not be interpreted in isolation with respect to clinical implications, but rather, should be combined with exposure in DILIsym to produce simulations that have predictive and insightful value

⁺ Mono-, di-, and tri-phosphorylated metabolites (GS-719700 + GS-719699 + GS-443902)

Simulation Results



- DILIsym predicted no systemic ALT elevations or liver ATP reductions for the remdesivir multiple dose treatment (1-hr IV infusion of 150 mg QD for 2 weeks) in SimPops.
- Dose escalation simulations showed that a dose 10-fold above the current clinical dose was required to elicit ALT elevations and liver ATP reductions.

